

FLUENT® PRESSURE BALANCE BATH/SHOWER FITTING



T186.508 Bath/Shower Trim Shown

GENERAL DESCRIPTION:

SHOWERHEAD

Water saving showerhead maximum 1.8 gpm/6.8 L/min. flow rate.

WALL TUB SPOUT

Metal slip-on diverter spout.

WALL VALVE TRIM

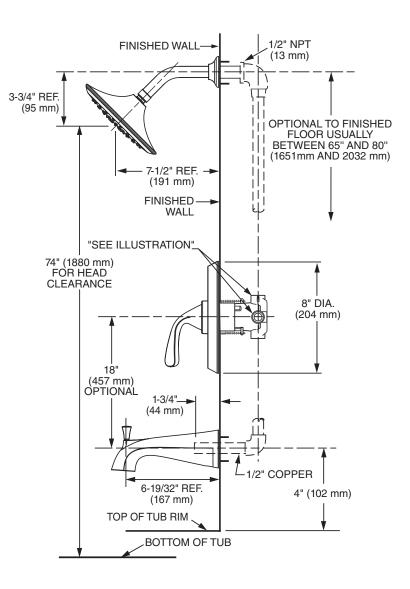
Available with metal lever handle. Brass wall escutcheon.

MODEL NUMBER:

TRIM KITS:

- ☐ T186.508 Fluent BATH/SHOWER Trim Kit Lever handle. LESS valve body.
- ☐ T186.507 Fluent SHOWER ONLY Trim Kit Lever handle. LESS valve body.

For use with R110 Series Pressure Balance Valves. See reverse side for available Rough Valves.



SUGGESTED SPECIFICATION

Bath/shower fitting shall feature water saving showerhead with Max. 1.8 gpm/6.8 L/min. flow rate. Fitting shall be: American Standard - Trim Kit Model # T186.50_.___ and Valve Body Model # R11_.

© 2017 AS America, Inc. Revised 12/17

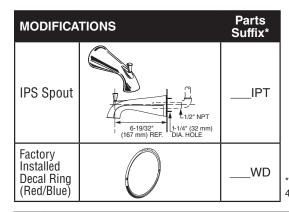


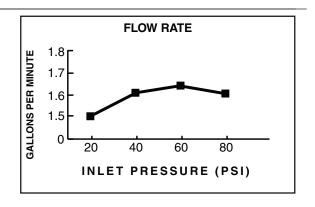
FLUENT® PRESSURE BALANCE BATH/SHOWER FITTING

CODES AND STANDARDS

These products meet or exceed the following codes and standards:

ANSI A117.1 ASSE 1016 ASME A112.18.1 CSA B125.1





*To modify a product, add suffix after the 4th digit (ex. T064ITP502.002)

		* TRIM & ROUGH MUST BE ORDERED SEPARATELY.		Finish Options		
* •	Product		Polished Chrome	Legacy Bronze	PVD Brushed Nickel	
 	Number	Description	002	278	295	
TRIM	T186.508	Bath/Shower Trim Kit. Metal lever handle. Water-Saving showerhead. LESS valve body.				
	T186.507	Shower Only Trim Kit. Metal lever handle. Water-saving showerhead. LESS valve body.				

	Product Number		
	R111	Rough Valve Body less trim. Universal inlets/outlets.	
	R111SS	Rough Valve Body less trim. Universal inlets/outlets with Screwdriver Stops.	
ES	R110	Rough Valve Body less trim. Direct sweat inlets/outlets.	
IGC	R110SS	Rough Valve Body less trim. Direct sweat inlets/outlets with Screwdriver Stops.	
ROUGH VALVE BO	R115	Rough Valve Body less trim. Female Thread inlets/outlets.	
	R115SS	Rough Valve Body less trim. Female Thread inlets/outlets with Screwdriver Stops.	
	R117	Rough Valve Body less trim. PEX inlets/universal outlets for Crimp Ring PEX system (ASTM F1807).	
	R117SS	Rough Valve Body less trim. PEX inlets/universal outlets for Crimp Ring PEX system (ASTM F1807) with Screwdriver Stops.	
	R118	Rough Valve Body less trim. PEX inlets/universal outlets for Cold Expansion PEX system (ASTM F1960).	
	R118SS	Rough Valve Body less trim. PEX inlets/universal outlets for Cold Expansion PEX system (ASTM F1960) with Screwdriver Stops.	
	R119	Rough Valve Body less trim. CPVC inlets/universal outlets.	
	R119SS	Rough Valve Body less trim. CPVC inlets/universal outlets with Screwdriver Stops.	

ADA

Meets the American Disabilities Act Guidelines and **ANSI A117.1** Requirements for the physically challenged.

© 2017 AS America, Inc.

Revised 12/17